

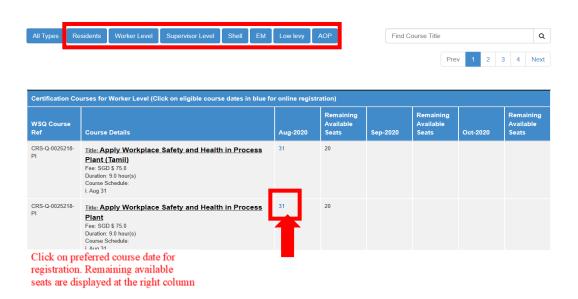


## **User Guide for Registration of courses (New Corporate Sign Up)**

1. Please go to "www.ipi.org.sg" and scroll to "Registration CLICK HERE!" button on the home page.



2. Click on the respective button to find course schedules. Eligible courses will be viewable till registrations <u>cut off 3 working days</u> before the course start.

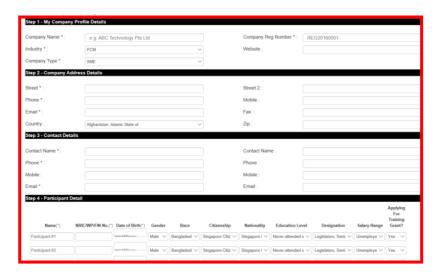


3. After selecting the date, click on "Non-ASPRI Member (Sign Up)" to sign up.





4. Please fill up all the correct details in the red box below. Once done, click "Register" to proceed.



5. "Thank You" page will be shown if successfully enrolled.

## THANK YOU FOR REGISTERING WITH US!

Your registration for EM SIC-PJI (Customized) is successfull An email confirmation will be sent to you when the class is confirmed.



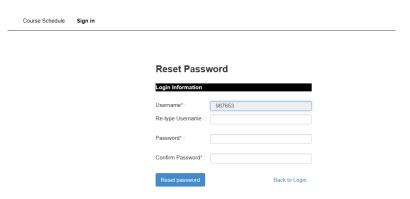
6. At about the same time, you should receive an email notification of acknowledgement. Please note that for course confirmation, it will be sent separately once the course event is confirmed.

Dear Melvin,
Thank you for your registration
We acknowledge your registration for Apply Workplace Safety and Health in Process Plant (Test) at ASPRI-Institute of Process Industry, 5D Jalan Papan Singapore 619421 on 31/12/2023 and 8:30 - 18:30
Below are the details of the registered participant(s).
Candidate A (S1234567A)
This class registered has not been confirmed, a separate class confirmation email will be sent to you, once this class is confirmed.
This is an auto generated message, please do not reply. For enquiries, email to enquiries@ipi.orq.sq our service quality team will revert to you within 3 working days or contact us at +65 6795 5700.

7. For "New Sign Up Member", ASPRI-IPI is required to approve your submitted registration and new corporate login. After approval, user login for corporate will be created and an email notification will be sent to you.



8. Click the link and reset your password. (Please do not share login information with other companies)

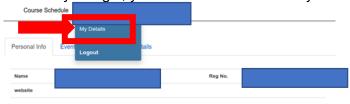


9. After login, please click "Website" menu to go to website. Please refer to part "C" of this document to explore the corporate user portal.




## C. Corporate Portal

10. After you login, you can view the details of your registration by clicking "My Details"

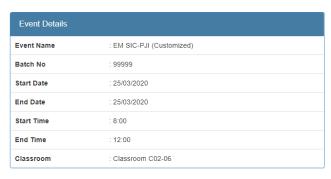






- 11. You have 3 tabs to see the details of "Event Details" and "Student Details"
- 12. For each course that you registered, you can click and see the details of participant inside.







13. To logout, click "Log Out" menu.